



# User's Guide to the Affordable & Accessible Housing Registry for Applicants





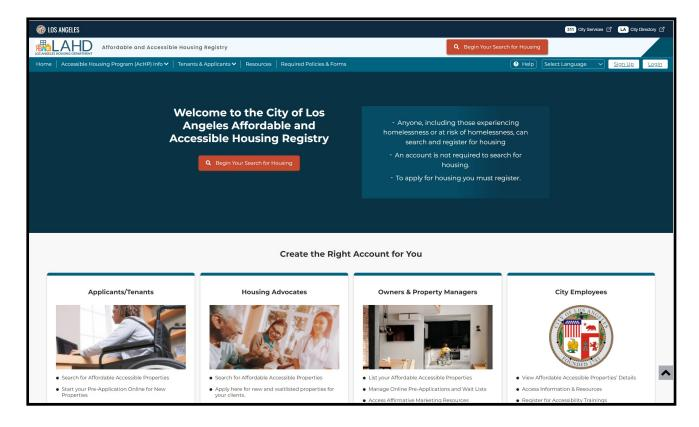
# **Table of Contents**

1.	Visit AccessHousingLA.org	Page 3
2.	Create the Right Account for You	Page 4
3.	Search for Properties	Page 5
	a. CES/Combo Properties	Page 6
4.	Submit a Pre-Application for Housing	Page 7-9
5.	Review and Edit a Pre-Application	Page 10-11
6.	Change Your Account Settings	Page 12
7.	Get Help	Page 13





### 1. Visit AccessHousingLA.org

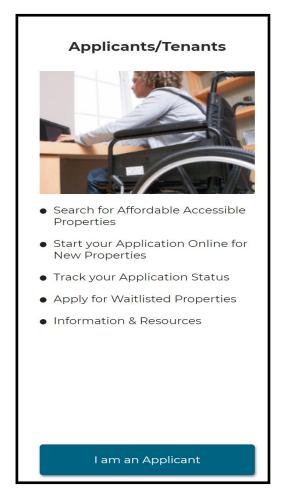


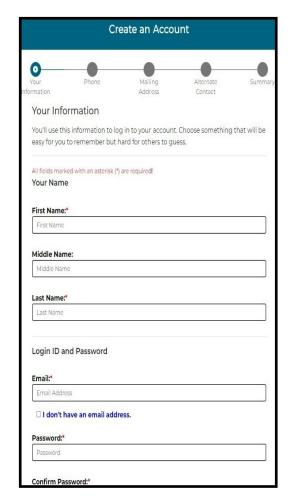
The Los Angeles Affordable and Accessible Housing Registry (AAHR) can be accessed through the web URL: <u>AccessHousingLA.org</u>. This website provides tenants, housing advocates, and property managers the tools to access, apply, and track affordable and accessible housing in the City of Los Angeles. You will be able to create an account catered towards your role as a tenant looking for accessible and affordable housing, a housing advocate working to place clients into housing, or a property manager uploading property information and managing the status of the property.





## 2. Create the Right Account for You





Click on the I am an Applicant button and enter all of the required information in each fillable space. Next, check your email inbox or spam/junk folder for the account activation email, and follow the instructions in that email to activate your account. The email will be sent from:

LAHD.AcHP.DoNotReply@lacity.org and the subject line will read: Sign-up Account Activation.

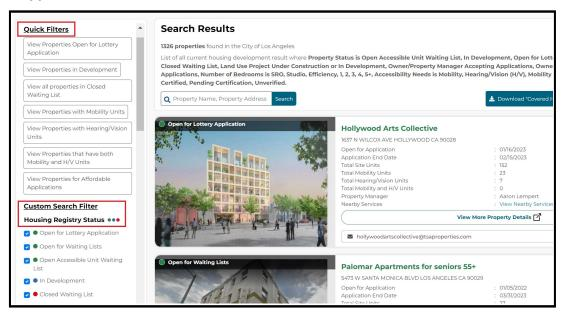




#### 3. Search for Properties



You will be able to search for properties through **Search for Affordable & Accessible Housing** link under the **Tenant & Applicants** tab.



On the search page, you can search by Housing Registry Status under the Custom Search Filter:

**Open for Lottery Application**—Properties accepting pre-applications for lease up.

**Open for Waiting Lists**—Properties accepting pre-applications for the conventional wait list.

**Open Accessible Unit Waiting List**—Properties accepting pre-applications for the accessible unit. waiting list **In Development**—Properties in construction (New or Rehabilitation).

**Land Use Project Under Construction for In Development**—Land use projects under construction in which you apply directly to the property management contact.

**Owner/Property Manager Accepting Applications**—Properties in which you apply directly to the property management contact.

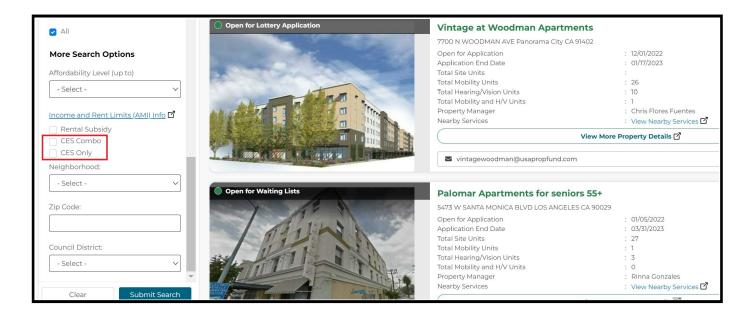
Owner/Property Manager Not Accepting Applications—Properties not accepting applications

You can also filter your search with the **Quick Filters** buttons on top or by bedrooms, accessibility needs, and Coordinated Entry System (CES) or affordability level through the filters below the **Housing Registry Status**.

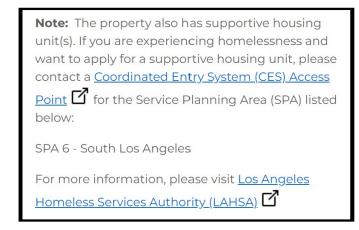




#### 3a. Search for CES/Combo Properties



To search for 100% CES or Combo Properties with CES units, you should scroll down the Filters section and mark the boxes for CES Combo and CES Only. These properties will have units specifically designed to be filled through the Coordinated Entry System, and you will be able to look for accessible CES units as well.



The CES and Combo Property Listings will provide the corre-sponding SPA number for the development and information on how to contact a CES Access Point.

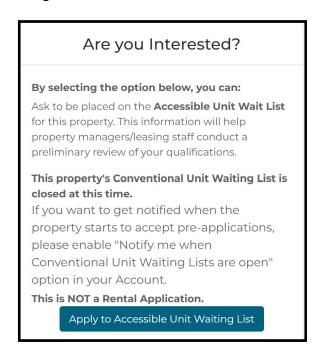




## 4. How to Submit a Pre-Application for Housing



To submit a pre-application to a property, click on the property name and it will lead you to the Property Listing where more information will be available regarding the property.



Properties listed as CES only, are not able to receive direct applications from our website as their units are filled directly from service providers with CES clients.

For the Open for Lottery Application, Open for Waiting Lists, and Open Accessible Unit Waiting List properties, you will be able to click the Apply or Apply to Accessible Unit Waiting List button.


For more information on supportive housing through the Coordinated Entry System (CES), please visit the LAHSA website at lahsa.org/get-help?ref=ces.





## 4. How to Submit a Pre-Application for Housing Continued

Please enter all of the required information throughout the pre-application process.

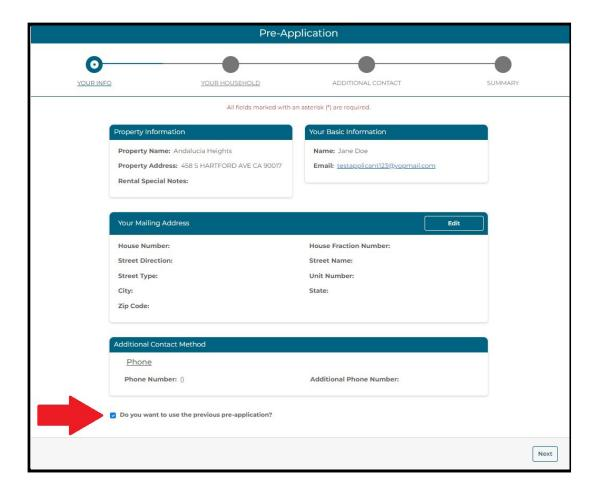


Once you have finished adding your information to the pre-application, click **Submit**, and it will take you to review your pre-application.





## 4. How to Submit a Pre-Application for Housing Continued

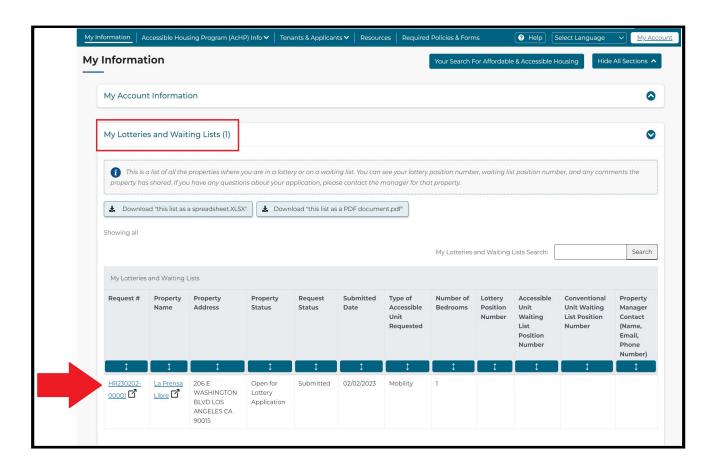


When you are applying to another property, you are able to use the information you provided in a previous pre-application by clicking on the **Do** you want to use the previous pre-application? checkbox at the bottom of your pre-application.





### 5. Review and Edit a Pre-Application



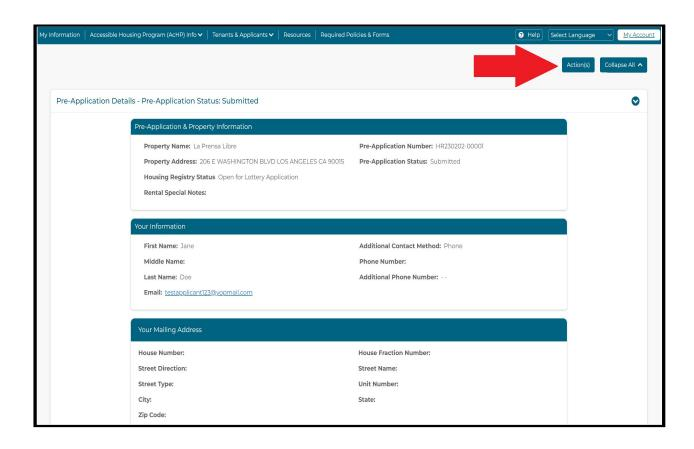
In the **My Information** section you will see all of the previously submitted preapplications under the **My Lotteries and Waiting Lists** section. You will also be able to view your lottery position, conventional unit waitlist position, and other information.

Clicking on the **Request** # will take you to review the details of your preapplication, and this is where you can also make edits to your pre-application.





## 5. Review and Edit a Pre-Application Continued

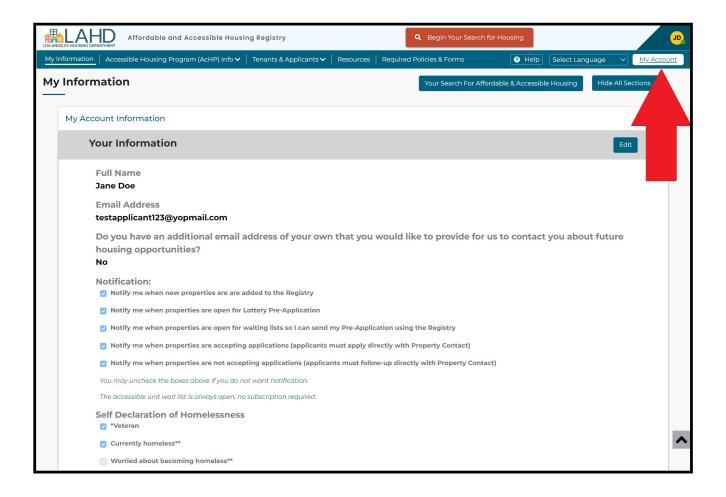


If you would like to make any changes to your pre-application, click the **Action(s)** button, and it will provide you the option of **editing your pre-application** or **canceling your pre-application** entirely.





### 6. Change your Account Settings



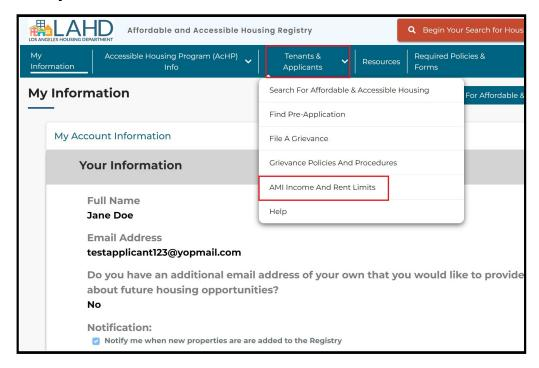
To edit your account settings, click My Account on your dashboard.

From here, you will be able to change your email subscriptions, password, and add additional contact methods such as US Mail or Phone.





#### 7. Get Help



To find AMI Income and Rent Limits, head over to the Tenants & Applicants menu tab.



To find a list of agencies and their contact information, you can utilize the Resources menu tab.

Also, our **Help** menu button has a list of frequently asked questions that can assist you as well. For all other inquiries, please contact the Accessible Housing Program at (213) 808-8550 or **lahd.achp@lacity.org**.